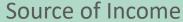


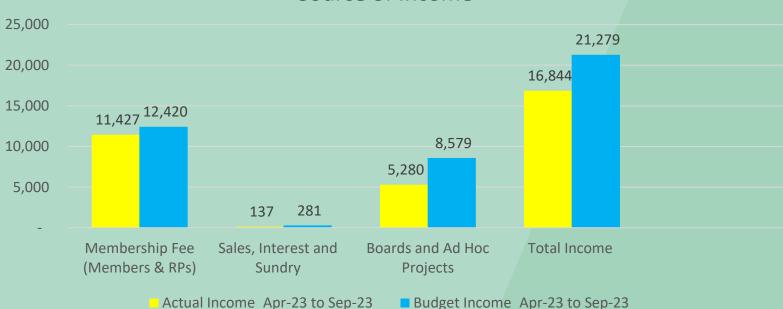
6. Report from the Honorary Treasurer



Actual Income – Apr 2023 to Sep 2023

| Income | Actual Income | Budget | % of Budget Achieved |
|-----------------------------------|------------------|------------|-------------------------|
| Membership Fee (Members & RPs) | 11,426,800 | 12,419,500 | 92% |
| Sales, Interest and Sundry | 137,124 | 281,300 | 49% |
| Boards and Ad Hoc Projects | 5,279,586 | 8,578,664 | 62% |
| Total | 16,843,511 | 21,279,464 | <u>79%</u> |



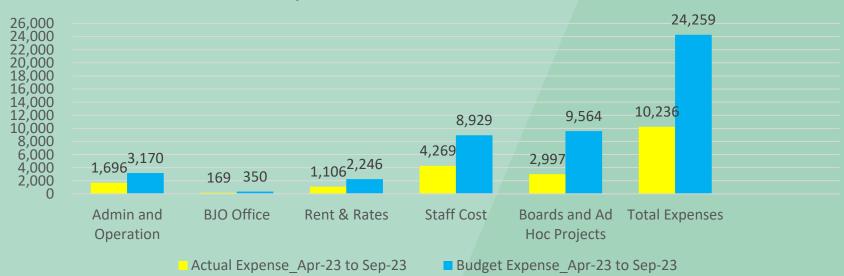




Actual Expense – Apr 2023 to Sep 2023

| Expenses | Actual Expense HKD | Budget Expense HKD | % of Budget Used |
|----------------------------|-----------------------|-----------------------|---------------------|
| Admin and Operation | (1,696,013) | (3,170,186) | 53% |
| BJO Office | (168,643) | (350,000) | 48% |
| Rent & Rates | (1,105,643) | (2,245,651) | 49% |
| Staff Cost | (,4269,650) | (8,929,273) | 48% |
| Boards and Ad Hoc Projects | (2,996,608) | (9,564,365) | 31% |
| Total Expenses | (10,235,957) | (24,259,474) | <u>42%</u> |

Expenses Allocation





The Hong Kong Institute of Architects Total Income and Total Expense Apr 2023 to Sep 2023

| Total Income/Expense | Actual HKD | Budget HKD | % of Budget Used |
|------------------------------|--------------|--------------|---------------------|
| Total Income | 16,843,511 | 21,279,464 | 79% |
| Total Expense | (10,235,957) | (24,259,474) | 16% |
| Total Surplus / (Deficit) | 6,607,554 | (2,980,010) | |